# 56' EDISON RESIN DOUBLE SLIPPER TUB

Cat. No. RTDSN56-OF





L: 56" W: 32" H: 24"

Water depth: 19-3/8" to top of tub Water depth: 16-3/8" to overflow

The following is recommended for RTDSN56-OF soaking tubs:

•Faucets: part #7082 or 7088

•Freestanding Bath Supplies: #4502

•Freestanding Filler: #7901, 7922, or 7952 (Does Not Need Bath Supplies)

Gallon Capacity: 73
Shipping Weight: 371 lbs.
Empty Weight: 271 lbs.
Filled Weight: 881 lbs.





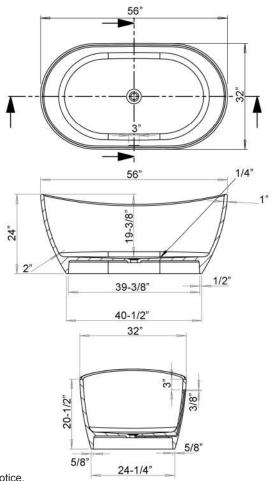
(Air jet configuration if system is added, more info on page 2.)

## Features:

- ▶ Poly-resin blend is the same color throughout
- ▶ 1" thick at rim
- ► Available in gloss or matte finish
- ► No faucet holes
- ► Built-in overflow slot
- ► Includes white pop-up drain
- ► Tub is thoroughly inspected before shipment
- ▶ New: Air jet system now available, more info on page 2

### **Tub Colors:**

WH Matte White WH-GL Gloss White



Dimensions of fixture are nominal and specifications subject to change without notice.

# Cat. No. AIR KIT 1, AIR KIT 2





- A AIR JET Bottom air jets for maximum bubble action.
- B BLOWER -The heart of the massage system.
- C MANIFOLD Double back flow security prevention device.
- D FLEXIBLE PVC HOSING IAPMO certified.
- E MAIN AIR INTAKE HOSE High temperature and pressure resistant.

## Air Kit is installed in tub before shipment

## Features:

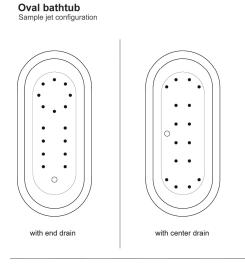
- ► 750 Watt blower motor operates system
- ▶ 300 Watt air heater warms air
- ► System powered by 120V
- ▶ 16 brass air jets placed in bottom of tub
- ► Each air jet has 24 holes
- ► Air jet caps available in white (AIR KIT 1) or black (AIR KIT 2)
- ► Includes 1¼" x 3' main air hose plus 11/4" x 9' extension hose
- ► Automatic system purge after each use
- ► Automatic safety timer turns off system after 20 minutes
- ► Includes water tight remote control
- ► Compatible with most acrylic, copper and resin tubs with no feet
- ▶ Not available with cast iron tubs or tubs with feet

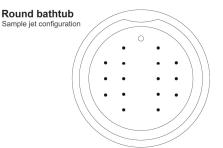
### INSIDE TUB VIEW - WILL VARY BY TUB DESIGN

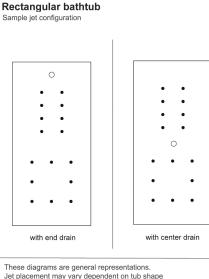




Remote







Jet placement may vary dependent on tub shape

