

Iron Plains®

Bathroom Sink K-20212-W

Features

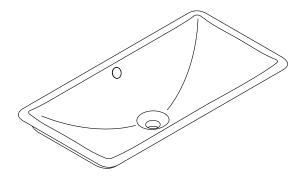
- Rectangle basin
- With overflow
- No faucet holes; requires wall- or counter-mount faucet

Material

KOHLER® enameled cast iron.

Installation

Vessel, drop-in, or under-mount



ADA CSA B651

Codes/Standards

ASME A112.19.1/CSA B45.2 ADA ICC/ANSI A117.1 CSA B651

Lifetime Limited Warranty for KOHLER® Cast Iron Components

See website for detailed warranty information.

Available Color/Finishes

Color tiles intended for reference only.

Color Code Description

0 White

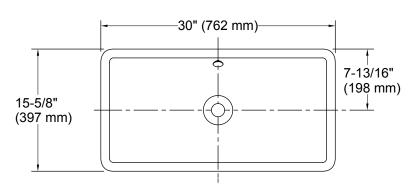
FF Sea Salt™

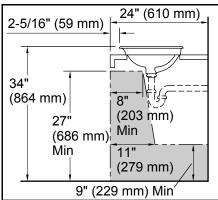




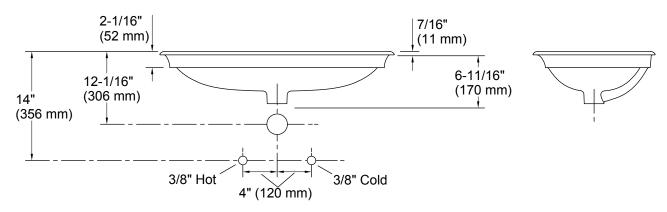
Iron Plains®

Bathroom Sink K-20212-W





Recommended ADA Installation



Technical Information

All product dimensions are nominal.

Installation: Drop-In, Under-mount, Vessel

Drain hole: 1-3/4" (44 mm)

Template: 1319048-7, required, included

Notes

Install this product according to the installation instructions.

NOTICE: Countertop manufacturer or cutter must use the cut-out template provided with the product, or a current one provided by Kohler Co. (call 1-800-4-KOHLER). Kohler Co. is not responsible for cutout errors when the incorrect cut-out template is used.

ADA, CSA B651 compliant when installed to the specific requirements of these regulations.

