

Features

- Solid brass rough-in valve included.
- 12" rain shower head.
- 2-way concealed diverter (2 water outlets).
- Pressure balance cartridge.
- Ceramic disc technology.
- · Sleek hand shower.
- 28" sliding rail included.
- 1/2" NPT inlets and outlets (compatible with US plumbing connections)

Installation

· Wall mounted installation.

Included Pieces

- 16" shower arm with flange. (Remer 343-40US-CR)
- 12" rain shower head. (Remer 359SSL-CR)
- 2-way shower diverter with rough-in valve.
 (Remer Z09US-CR)
- Hand shower. (Remer 317SS-CR)
- Flexible shower hose. (Remer 333CNX150-CR)
- Water connection. (Remer 309SUS-CR)
- 28" sliding rail bracket. (Remer 317S-CR)

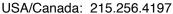


Nameek's One-Year Limited Warranty

See website for warranty information details.


Color/Finish Details

Color	Code	Description
	CR	Polished Chrome



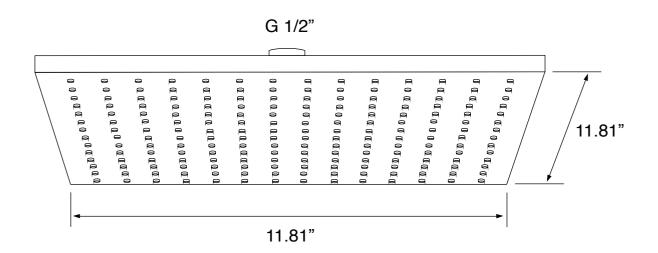
Shower Arm

Remer 343-40US-CR



Rain Shower Head

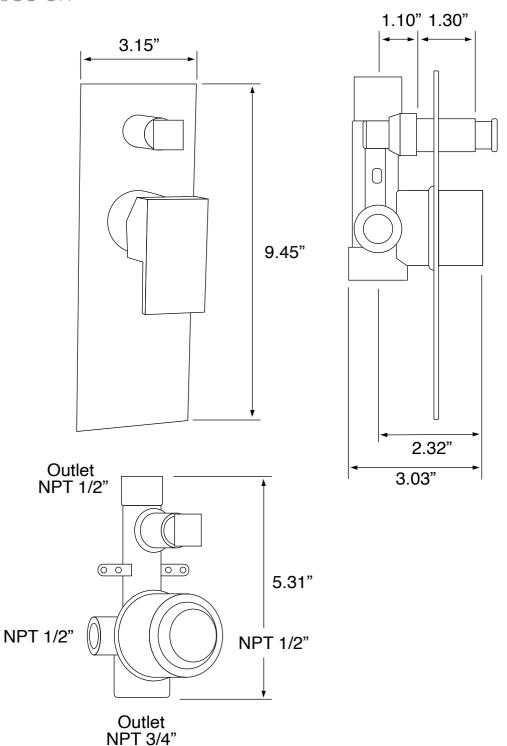
Remer 359SSL-CR



USA/Canada: 215.256.4197

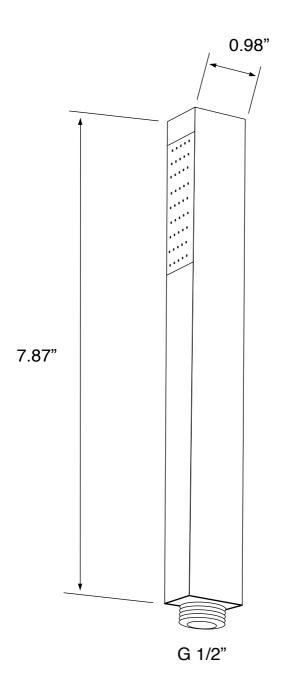
Shower Valve (Trim + Rough-in Valve)

Remer Z09US-CR

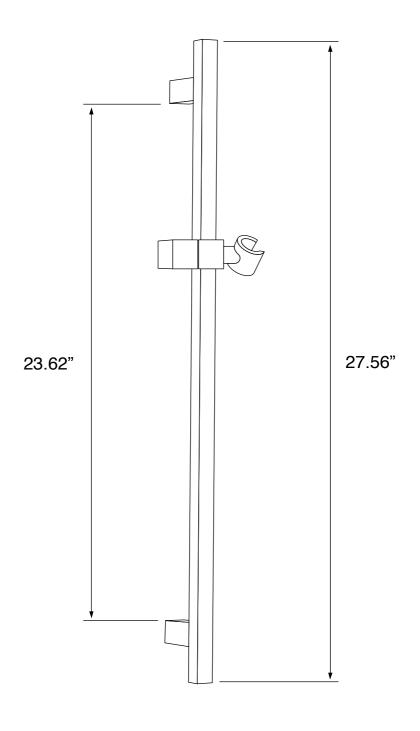


Hand Shower

Remer 317SS-CR

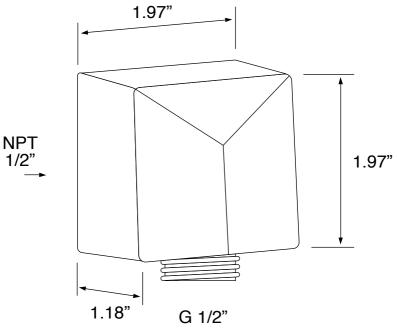


Sliding Rail Remer 317S-CR



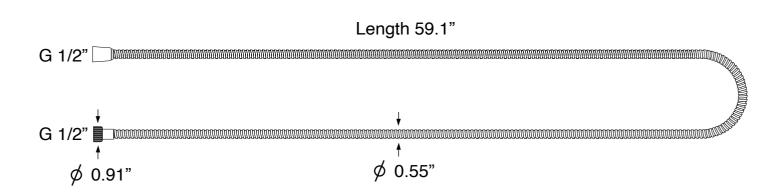
Water Connection

Remer 309SUS-CR



Shower Hose

Remer 333CNX150-CR





Technical Information

Shower head size: 11.81"

Shower head type: Rain

Pivoting shower head: Yes

Shower arm length: 15.75"

Rough-in included: Yes

Material: Brass

Cartridge type: Pressure balance

Ceramic disc technology

Hand shower functions: Wide

Notes

This item is recommended to be installed by a licensed plumber or professional only. Please ensure to observe all local and building code requirements. Shut off water supply prior to installation.

Includes mounting hardware.

USA/Canada: 215.256.4197

NAMEEK'S