

#### **Features**

- Solid brass rough-in valve included.
- 10" rain shower head.
- 2-way concealed diverter (2 water outlets).
- Thermostatic cartridge.
- Ceramic disc technology.
- · Sleek hand shower.
- 28" sliding rail included.
- 1/2" NPT inlets and outlets (compatible with US plumbing connections)

#### Installation

· Wall mounted installation.

#### **Included Pieces**

- 12" shower arm with flange. (Remer 348S30US-CR)
- 10" shower head. (Remer 359W-CR)
- 2-way shower diverter with rough-in valve. (Remer QT92US-CR)
- Hand shower. (Remer 317SS-CR)
- Flexible shower hose. (Remer 333CNX150-CR)
- Water connection. (Remer 309SUS-CR)
- 28" sliding rail. (Remer 317S-CR)

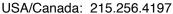


#### Nameek's One-Year Limited Warranty

See website for warranty information details.

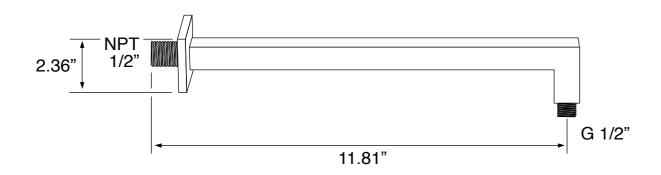
#### Color/Finish Details

Color	Code	Description
	CR	Polished Chrome



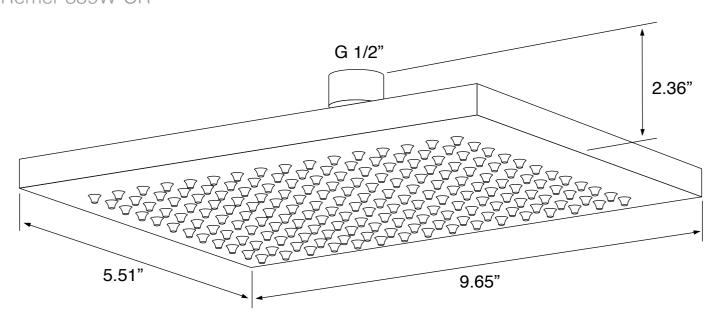
#### **Shower Arm**

Remer 348S30US-CR



#### **Rain Shower Head**

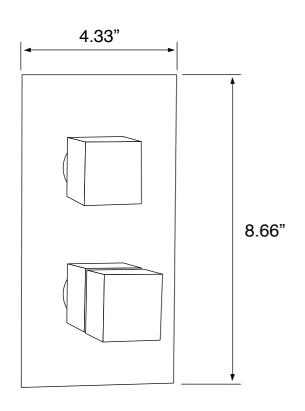
Remer 359W-CR

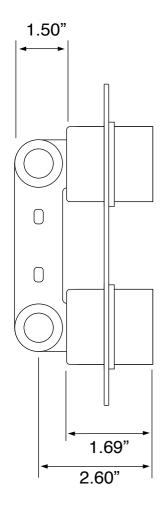


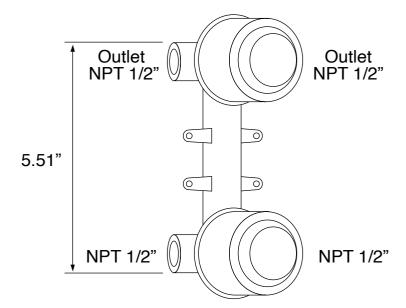
USA/Canada: 215.256.4197

### **Shower Valve (Trim + Rough-in Valve)**

Remer QT92US-CR

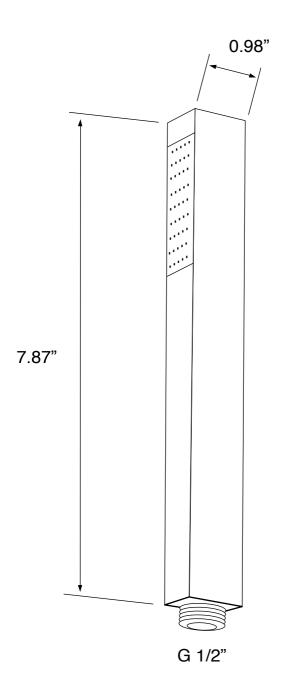




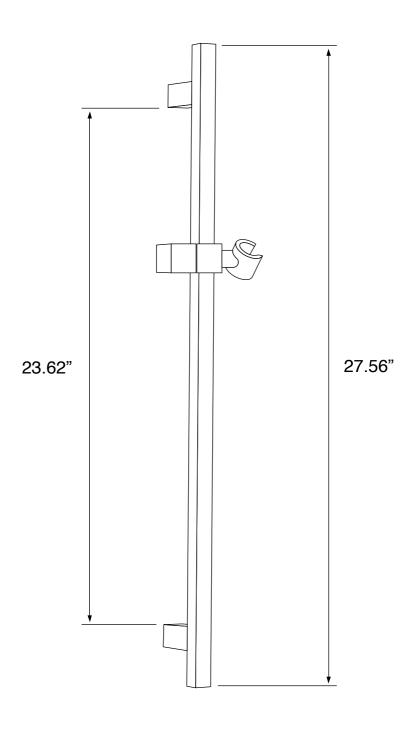


### **Hand Shower**

Remer 317SS-CR

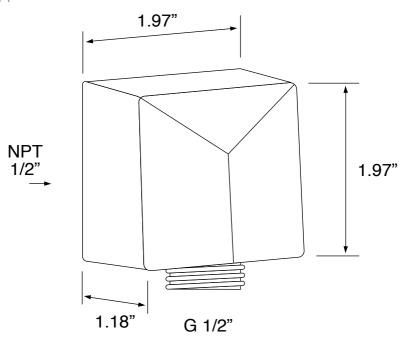


# Sliding Rail Remer 317S-CR



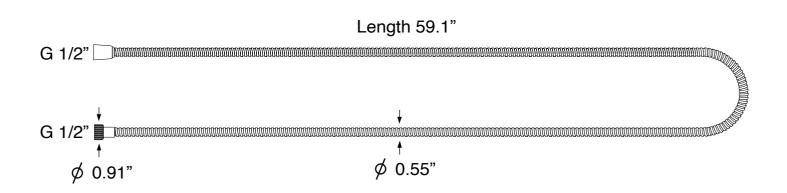
### **Water Connection**

Remer 309SUS-CR



### **Shower Hose**

Remer 333CNX150-CR





#### **Technical Information**

Shower head size: 9.65"

Shower head type: Rain

Pivoting shower head: Yes

Shower arm length: 11.81"

Rough-in included: Yes

Material: Brass

Cartridge type: Thermostatic

Ceramic disc technology

Hand shower functions: Wide

#### **Notes**

This item is recommended to be installed by a licensed plumber or professional only. Please ensure to observe all local and building code requirements. Shut off water supply prior to installation.

Includes mounting hardware.

USA/Canada: 215.256.4197