NAMEEK'S

Mario Remer SS1002-8 Shower Faucet

Features

- Solid brass rough-in valve included.
- 8" rain shower head.
- Concealed mixer.
- Pressure balance cartridge.
- Ceramic disc technology.
- 1/2" NPT inlets and outlets (compatible with US plumbing connections)

Installation

• Wall mounted installation.

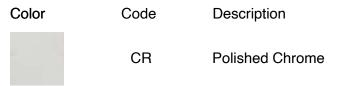
Included Pieces

- 16" shower arm with flange. (Remer 343-40US-CR)
- 8" rain shower head. (Remer 356MD20)
- Shower mixer with rough-in valve. (Remer L30LUS-CR)

Nameek's One-Year Limited Warranty

See website for warranty information details.

Color/Finish Details





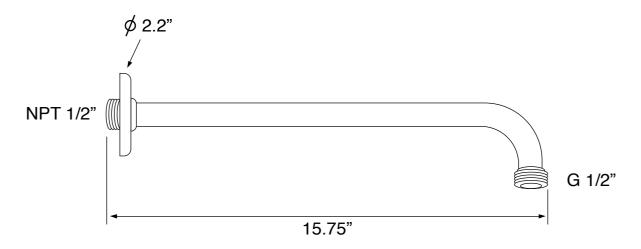






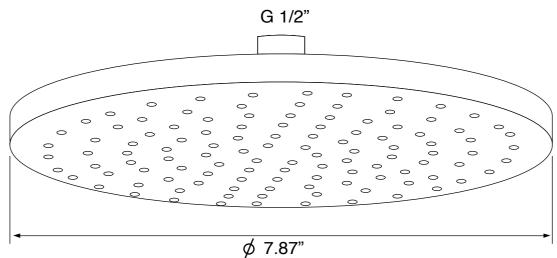
Shower Arm

Remer 343-40US-CR



Rain Shower Head

Remer 356MD20



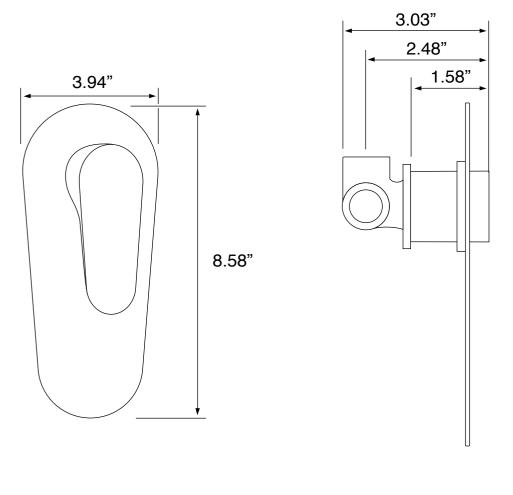




Mario Remer SS1002-8 Shower Faucet

Shower Valve (Trim + Rough-in Valve)

Remer L30LUS-CR











Technical Information

Shower head size:	7.87"
Shower head type:	Rain
Pivoting shower head:	Yes
Shower arm length:	15.75"
Rough-in included:	Yes
Material:	Brass ABS
Cartridge type:	Pressure balance Ceramic disc technology

Notes

This item is recommended to be installed by a licensed plumber or professional only. Please ensure to observe all local and building code requirements. Shut off water supply prior to installation.

Includes mounting hardware.

