NAMEEK'S

Mario Remer SS1017 Shower Faucet

Features

- Solid brass rough-in valve included.
- 9" rain shower head.
- Concealed mixer.
- Pressure balance cartridge.
- Ceramic disc technology.
- 1/2" NPT inlets and outlets (compatible with US plumbing connections)

Installation

• Wall mounted installation.

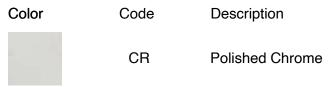
Included Pieces

- Shower arm with flange. (Remer 343-40US-CR)
- 9" rain shower head. (Remer 356S)
- Shower mixer with rough-in valve. (Remer Q30US-CR)

Nameek's One-Year Limited Warranty

See website for warranty information details.

Color/Finish Details









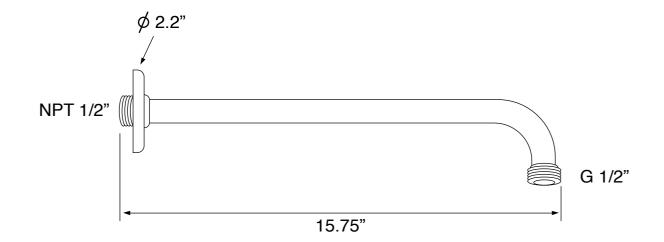






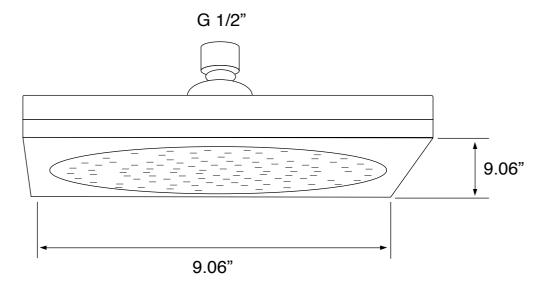
Shower Arm

Remer 343-40US-CR



Rain Shower Head

Remer 356S



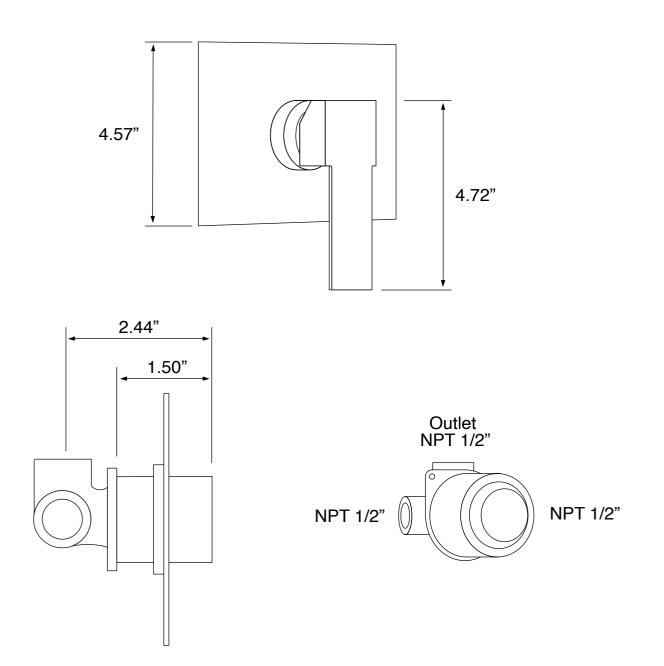






Shower Valve (Trim + Rough-in Valve)

Remer Q30US-CR









Technical Information

| Shower head size: | 9.06" |
|-----------------------|---|
| Shower head type: | Rain |
| Pivoting shower head: | Yes |
| Shower arm length: | 15.75" |
| Rough-in included: | Yes |
| Material: | Brass |
| Cartridge type: | Pressure balance Ceramic disc technology |

Notes

This item is recommended to be installed by a licensed plumber or professional only. Please ensure to observe all local and building code requirements. Shut off water supply prior to installation.

Includes mounting hardware.

