NAMEEK'S

Galiano Remer TSR9110 Tub and Shower Faucet

Features

- Solid brass rough-in valve included.
- 8" rain shower head.
- 3-way concealed diverter (3 water outlets).
- Pressure balance cartridge.
- Cermaic disc technology.
- Sleek hand shower.
- Tub spout included.
- 28" sliding rail included.
- 1/2" NPT inlets and outlets (compatible with US plumbing connections)

Installation

• Wall mounted installation.

Included Pieces


- 16" shower arm with flange. (Remer 343-40US-CR)
- 8" rain shower head. (Gedy A041072)
- 3-way shower diverter with rough-in valve. (Remer Q93US-CR)
- Hand shower. (Remer 317SS-CR)
- Flexible shower hose. (Remer 333CNX150-CR)
- Water connection. (Remer 309SUS-CR)
- 28" sliding rail. (Remer 317S-CR)
- Tup spout. (Remer 91QCUS-CR)



Nameek's One-Year Limited Warranty

See website for warranty information details.

Color/Finish Details



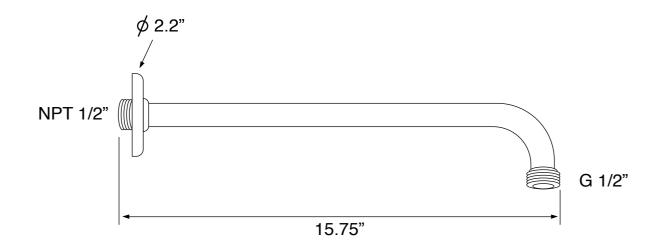






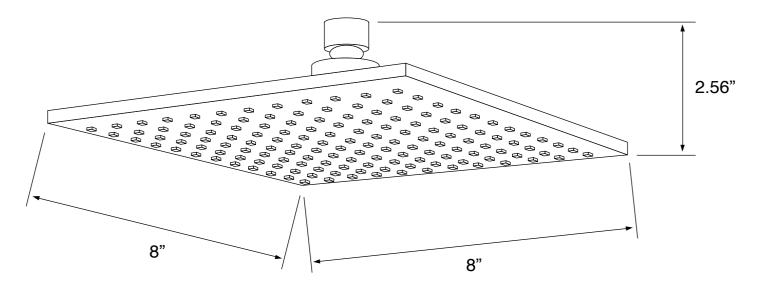
Shower Arm

Remer 343-40US-CR



Rain Shower Head

Gedy A041072



USA/Canada: 215.256.4197 Nameek's reserves the right to make revisions without notice to product specifications. For more information, go to www.nameeks.com

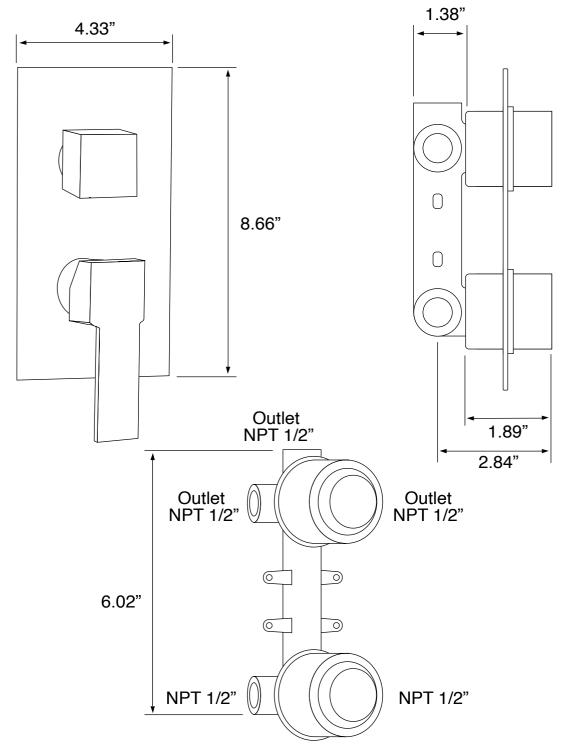
NAMEEK'S





Shower Valve (Trim + Rough-in Valve)

Remer Q93US-CR



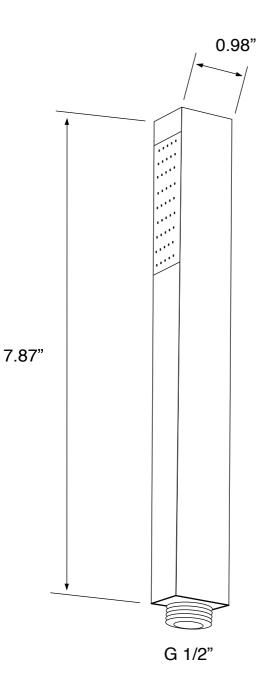






Hand Shower

Remer 317SS-CR

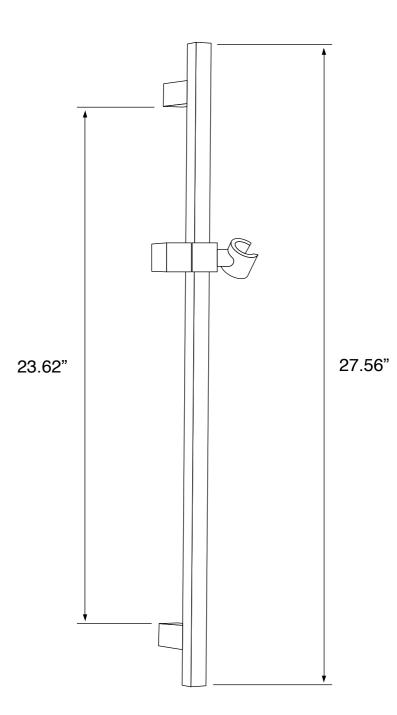








Sliding Rail Remer 317S-CR

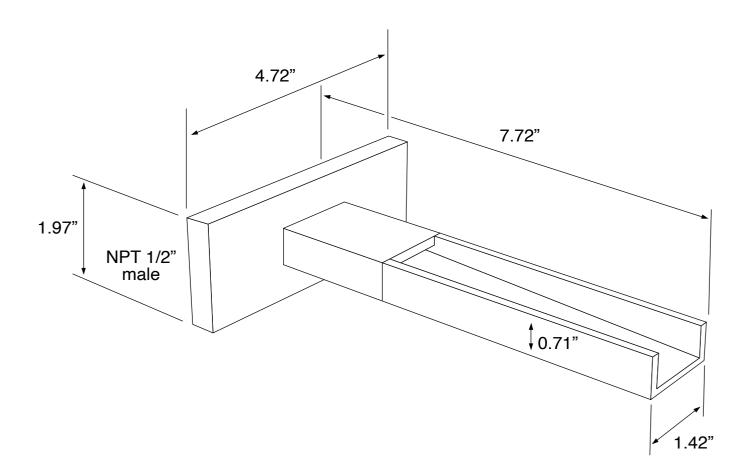








Tub Spout Remer 91QCUS-CR



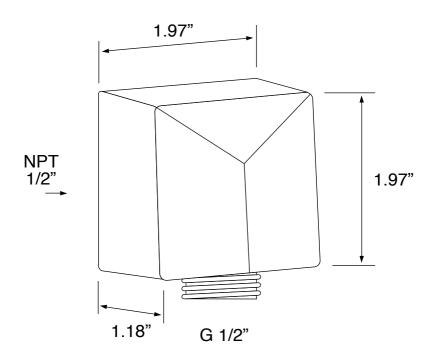




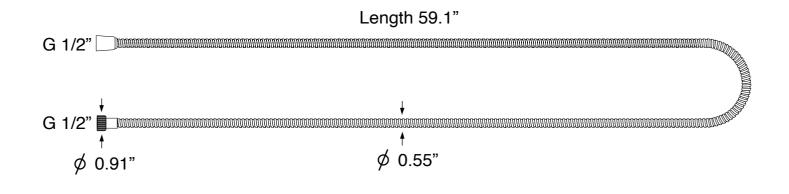


Water Connection

Remer 309SUS-CR







USA/Canada: 215.256.4197 Nameek's reserves the right to make revisions without notice to product specifications. For more information, go to www.nameeks.com

NAMEEK'S





Technical Information

Shower head size:	8"
Shower head type:	Rain
Pivoting shower head:	Yes
Shower arm length:	15.75"
Rough-in included:	Yes
Material:	Brass ABS
Cartridge type:	Pressure balance Ceramic disc technology
Hand shower functions:	Wide

Notes

This item is recommended to be installed by a licensed plumber or professional only. Please ensure to observe all local and building code requirements. Shut off water supply prior to installation.

Includes mounting hardware.

