



Features

- Modular Cabinet build arrays with lighting and cabinets to suit
- Quiet close Safeseal® Gasket
- Mirrored interior with 4 adjustable glass shelves
- Includes magnetic tool holder, razor/phone holder and 3 tier tray
- Includes installation hardware for recess mounting
- Can be recessed or surface mounted (surface mounting kit required)

Construction

- Satin anodized aluminum body and door frame
- 3 mirror design rear of cabinet and both sides of door
- Blum 170° self-closing hinges
- Safeseal® Gasket with sealed corners on cabinet body
- Adjustable shelving at 2" (5.1 cm) increments
- · Clip-on accessories & magnet area (non-electric only) provided with cabinet
- USB charging port
- Electric Option Cabinet:

Standard knock out for ½" (1.3 cm) cable connector

Wired internally - Front access serviceability

Sensor controlled LED Lit Shelf

Codes/Standards Applicable

 Electric Option Models are ETL certified to: UL 962

CSA Standard C22.2 No. 68

Dimensions

Height: 39-3/8" (100 cm) Width: 11-1/4" (28.6 cm)

Depth: 4-5/8" (11.8 cm) - 7/8" (2.3 cm) Project from wall when recessed

Options

- Left or Right hand hinged
- Plain or Beveled front mirror
- Decorative or Digital Wood Glass
- E2 Electric includes USB, 120VAC outlet and Lighted Interior
- Other widths / heights / depths available

Installation Options

Recessed Mount - Rough Opening - 38-5/8" H x 10-1/2" W x 4" D (98.2 cm H x 26.7 cm W x 10.2 cm D)

Surface Mount - Reference Surface Mount Kit when ordering

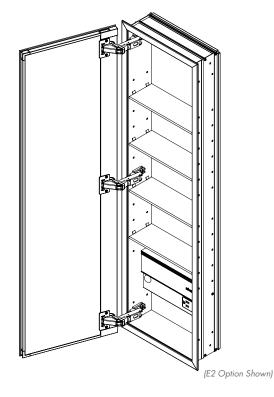
MSMK40D4B – Beveled Mirror Kit MSMK40D4P – Plain Mirror Kit

MSMK40D4## - Decorative Kit

Gangs to M Series Cabinet - Reference M Ganging Kit when

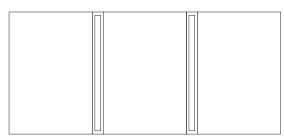
ordering - MGKIT

Gangs to M Series Lighting - Reference Ganging kit for the particular light option when ordering





Ganging Cabinet-to-Cabinet Arrangement



Ganging Cabinet-to-Lights Arrangement

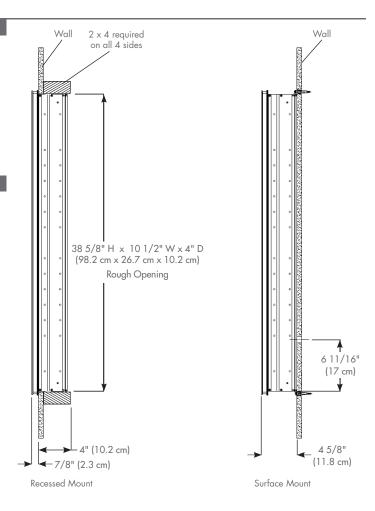
Model Number Key							
M Series	Cabinet	Width	Height	Depth	Door Style	Hinge Side	Options
Μ	С	12"	40"	D4	FP = Flat, Plain FB = Flat, Beveled	L = Left R = Right	Blank = Non Electric E2 = Electric and Interior Light
					## = Decorative Glass Option	K – Kigili	EZ – Electric and mierior Eigin

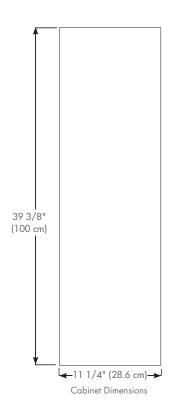
Electrical System

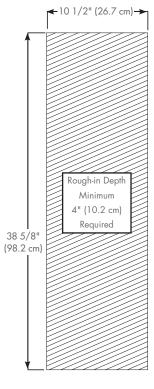
- For electric Option Cabinets E2
- 120 VAC 60HZ 20A
- Field wire location as shown in drawing
 1/2" conduit (Ø 7/8" actual) electrical knockout location shown below
- Low voltage LED light shelf
- USB charging port

Optional Accessories

- Safety Lock Box SLB
- Glass Bins
- Pull-out Magnifying Mirror POMM
- Swing out Magnifying Mirror SOMM
- Lit Magnifying Mirror with or w/o dock
- Handle Kits
- Push-to-open Kit







Rough-in Dimensions

